

ESSC

Emergency ServicesSteering Committee

EMERGENCY SERVICES COSTS

Trends, Perspective and Opportunities

CAMA Conference – May 27, 2014

Doug Nadorozny

CAO - City of Greater Sudbury

ESSC Chair

Presentation Overview

- What is ESSC and why was it needed?
- Demonstrate challenges to municipalities with the rising costs of emergency services and why status quo is no longer acceptable
- Provide a look at three different-sized municipalities to see how the problem is long term and broad-scale
- Progress to date



ESSC

- Started in 2005 in response to concerns about increasing cost of emergency services sector
- Initial effort of CAOs of larger municipal governments in Ontario and Ontario Association of Police Service Boards
- Informal, working group structure
- Volunteers from municipal human resource professionals
- Volunteer funding from municipal governments as a separate project
- Part time paid administrator and supplementary work by professional consultants (HR and communications)



ESSC

- Meetings of larger stakeholder group 3-4 times a year
- Geographic working groups throughout province
- Leadership team created as events and profile continue to pick up
- Web site (2nd generation launched)
- Backgrounders, statements, data collection
- Proactive communications on emerging issues
- Liaison with, and outreach to sponsor municipalities



What is the problem?

- Wage settlements for emergency services rising much faster than other municipal services throughout Ontario
- Increases are putting significant pressure on other services
- If this trend continues, the cumulative effect will jeopardize investments in future strategic initiatives
- Issue identified in 2005 remains evident today



How did we arrive at the problem?

Items under our control (historical issues)

- No coordination of bargaining or sharing of information among municipal employers
- Settlements influenced by political and public relations factors
- Dominance of police and fire associations



How did we arrive at the problem?

Items out of our control

- Union strategy of "Leapfrogging" of wage contract settlements
- Arbitrator valuation of Police and Fire as "equivalent" EMS hopes to follow this trend
- Arbitration favours associations over communities the ability to pay not being considered



ESSC

- Coordinated Bargaining Strategies
- Legislative Reform
- Communications and Education



Comparison – Three municipalities

- An analysis of three different-sized municipalities reveals a similar trend – Emergency Services costs are rising faster than average rates of remuneration
- Analysis compares:
 - Municipality A An Ontario municipality with more than 150,000 residents
 - Municipality B An Ontario municipality with more than 700,000 residents
 - Municipality C An Ontario municipality with more than 1,000,000 residents*

*Municipality C is two-tiered, with Fire Services representing a population approximately one-third of the total

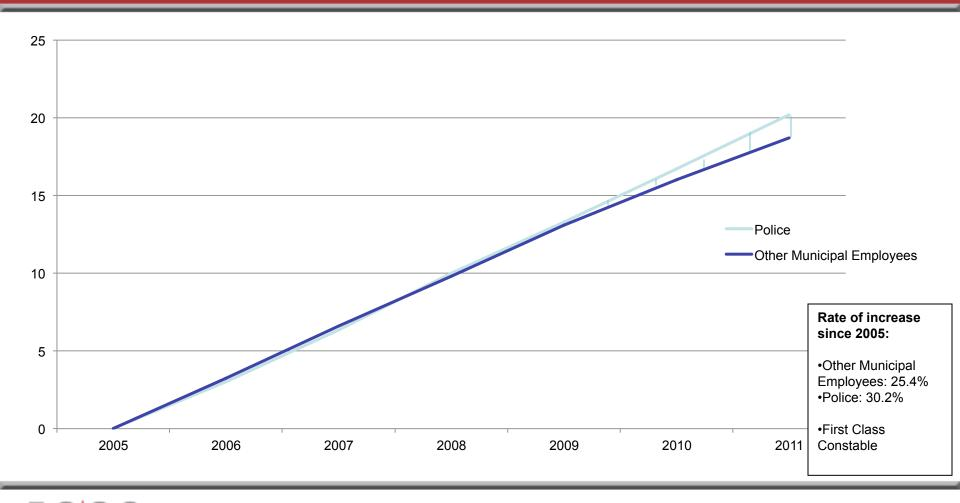


Disclaimer ...

- "Apples -to-apples" analysis difficult
- Organizational structures different / service levels different
- Contract renewals at different times / data tracked differently
- EMS moved from Provincial responsibility to municipal in 2000
- Result: Illustrative of issue in general, not precise

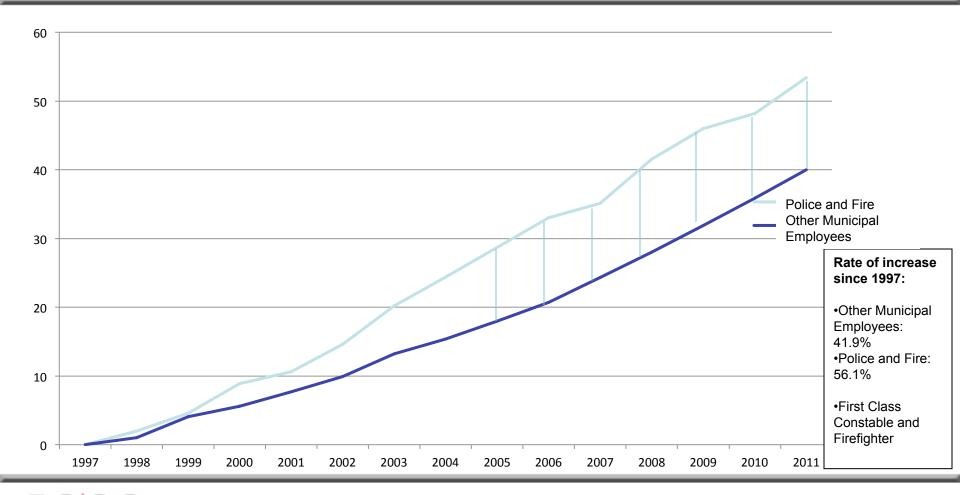


Municipality A: Police (2005-2014)





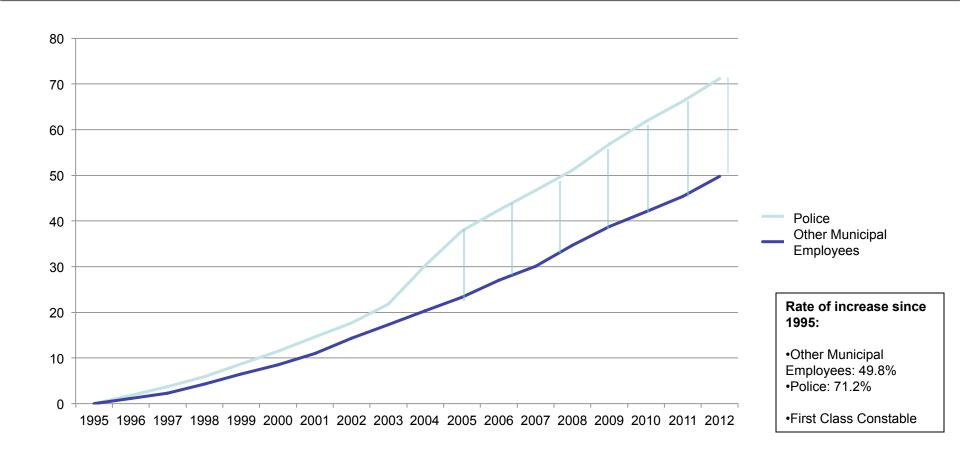
Municipality B: Police and Fire (1997-2012)





Municipality C: Police (1995-2012)

1,000,000+ residents



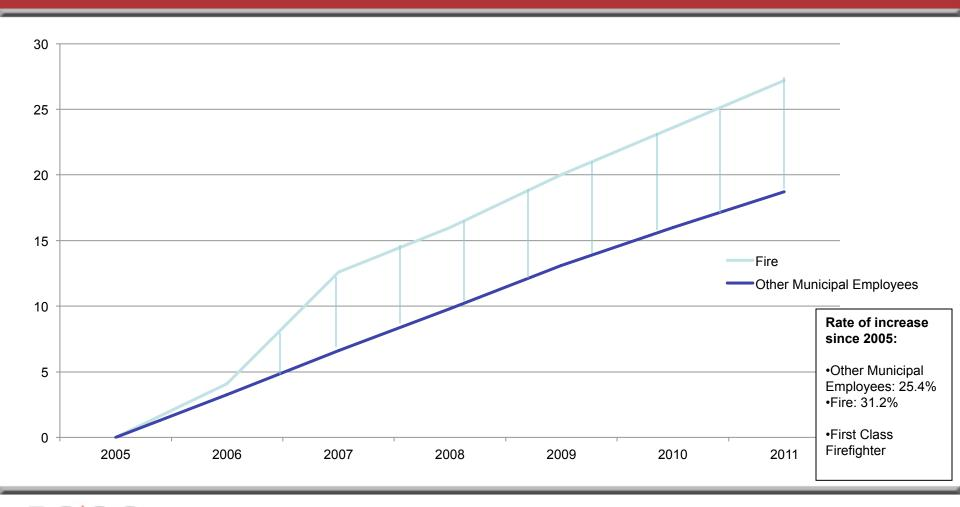


Opportunity Costs for Police

- "A" First Class Constable making \$69,000 in 2005 will make more than \$89,838 in 2014 compared to non-Emergency Services employee \$69,000 in 2005 / \$86,526 in 2014 Difference of \$3,312
- "C" First Class Constable making \$50,000 in 1995 will make nearly \$86,000 in 2012 compared to non-Emergency Services employee (\$50,000 in 1995 / \$75,000 in 2012) Difference of more than \$10,000



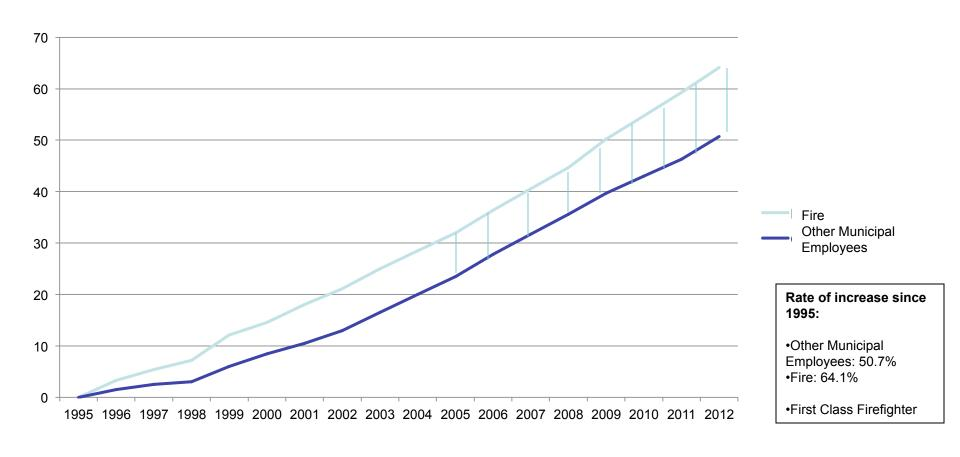
Municipality A: Fire (2005-2014)





Municipality C: Fire (1995-2012)

1,000,000+ residents





Opportunity Costs for Fire

- "A" First Class Firefighter \$71,000 2005 / \$93,152 in 2014 (non-Emergency Services employee \$71,000 / \$89,034)
 Difference of \$4,118
- "C" First Class Firefighter \$52,500 1995 / \$86,000 in 2012 (non-Emergency Services employee \$52,500 / \$79,000)
 Difference of \$7,000



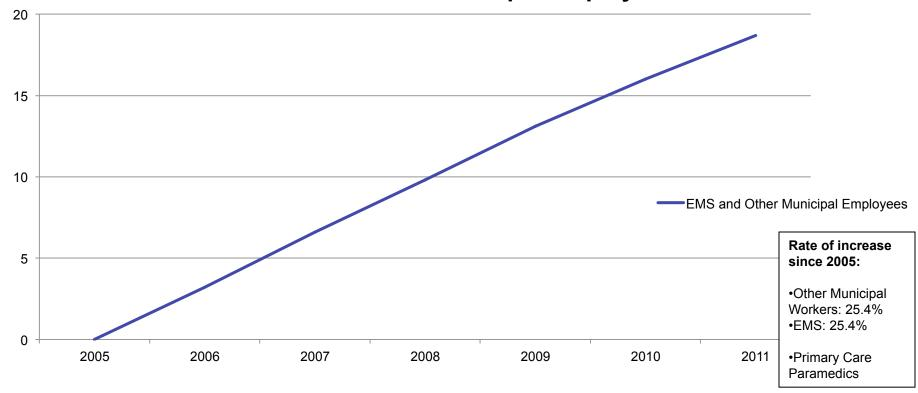
Opportunity Costs Police/Fire

- "B" First Class Constable or First Class Firefighter making just more than \$54,000 in 1997 will have a salary of just more than \$85,619 in 2012
- A non-Emergency Services employee making just more than \$54,000 in 1997 will have a salary of just less than \$77,444 in 2012
- This is a difference of more than \$8,175 per First Class Constable or First Class Firefighter



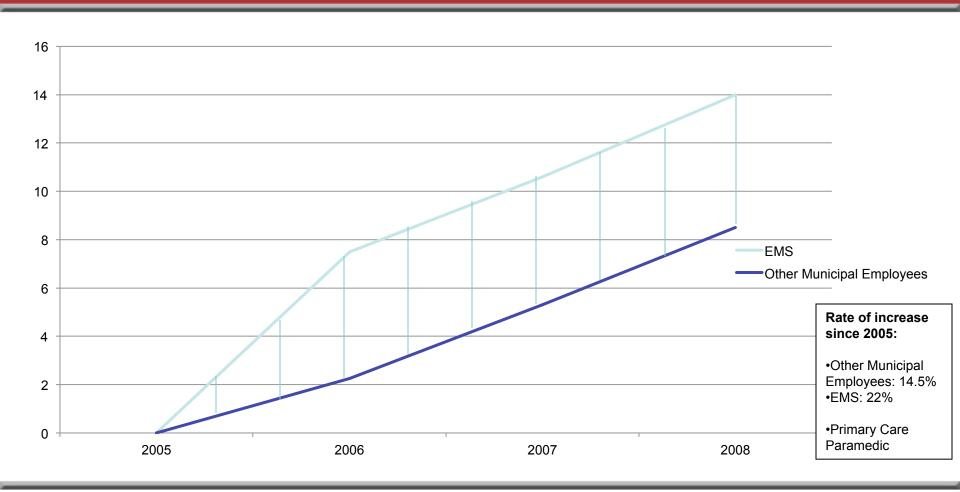
Municipality A: EMS (2005-2014)







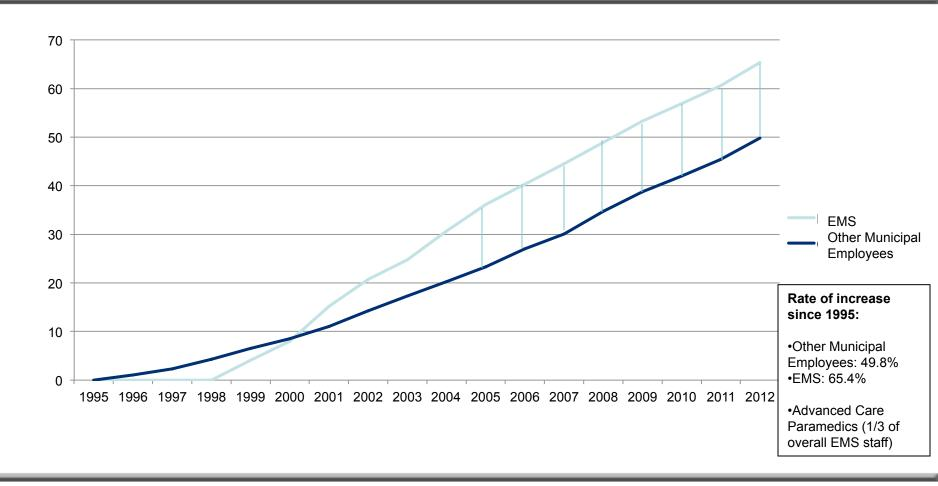
Municipality B: EMS (2005-2011)





Municipality C: EMS (1995-2012)

1,000,000+ residents





Opportunity Costs for EMS

- "A" municipalities EMS wages to other non-Emergency Services employee wages has no difference
- "B" ACP \$43,000 in 2000 / \$84,200 in 2011 (non-Emergency Services employee \$43,000 / \$59,000
 Difference of more than \$25,200
- "C" Adv. Care Paramedic \$49,000 in 1995 / \$83,000 in 2013 (non-Emergency Services \$49,000 1995 / \$74,900 in 2013)
 Difference of more than \$8,100



What are we doing about the problem?

- Established a framework for sharing of information and discussion of bargaining strategies among municipalities
- Advocating for changes to the interest arbitration system to ensure a level playing field
 - Improve accountability and transparency by requiring consideration of capacity to pay
 - Establish clear, measurable criteria that includes the economic health of the municipality
 - Require written reasons that demonstrate the arbitrator's consideration of the criteria
- Communicate and Educate



Wage Pressures

- Since 1995, Emergency Services Sector wages have been higher than other municipal employees
- Several factors continue to pressure emergency services costs:
 - Retention pay for Police and Fire
 - First Class Firefighter parity with First Class Police Constable
 - Parity or "best paid" clauses with different police services
 - An ineffective arbitration system



Retention Pay

- Originally put in place for Metro Toronto Police Service (3 – 6 – 9 % increases based on years of service)
- Above and beyond negotiated annual increases
- Now in place for virtually all police services in Ontario
- Successfully added to Fire Services
- OPP recognizes prior service for OPP retention pay



Wage Parity

- First Class Firefighter parity with First Class Police Constable established in Toronto in 1927
- Does not reflect reality of difference in work performed within services and over the years since parity established
- Parity or "best paid" clauses with different police services
- EMS workers looking for same parity



Arbitration System

- An ineffective arbitration system
- Draft legislation proposed by two provincial parties and municipal sector (3 different proposals) prior to election
- Province attempted mediated talks to find agreement on changes to improve existing arbitration system
- No consensus achieved
- Current provincial election issue



Other Issues ...

- Proposed presumptive legislation
 - Wider scope
 - Burden of proof on municipality
 - Retroactivity
- Coordinated bargaining
 - Fire vs Police very different
 - Service Levels for Fire established at local level vs. Police
 Act for Police Services
 - Cautious approach needed
 - EMS seeking parity with Police and Fire



Progress ...

- Originally taken on by CAOs of major cities and regions of Ontario
- Local politicians now speaking publicly about the unsustainable costs of emergency services and burden on municipal budgets
- Changes to arbitration system now key priority in current Ontario election from municipal perspective
- Now widely understood that status quo not sustainable



What This Is NOT About ...

- De-valuing the services provided by emergency services sector workers in our communities
- Lowering existing service levels in communities
- Centralized bargaining in sector



In Summary ...

- Cost increases of providing emergency services must be reigned in
- Increasing burden on all municipalities as a percentage of budget
- Key changes needed for effective arbitration system
- With no changes to current trajectory ... service reductions likely in future
 - To emergency services or other municipal services



For more information, please contact:

LUMCO/MARCO/OAPSB
Emergency Services Steering Committee
PO Box #14, Port Severn, ON L0K 1S0

info@es-sc.ca

Doug Nadorozny doug.nadorozny@greatersudbury.ca

